

KerberosTripod Barriers

Technical product brochure

High-quality Kerberos Tripod Barriers

Practical Robust Easy to use

Kerberos Tripod Barriers relieve reception staff and take over access control in the most varied situations. Our proven control technology comfortably controls user flow even in times of high throughput.

Versatility

For access to the premises or the company building, a variety of attractive designs for single or multiple installations are available. Our high-quality tripod barriers are made of stainless steel and suitable for indoor and outdoor installation.

Minimal power consumption

The quiet low-energy drive consumes very little energy and adapts to the speed of the person entering.

Clearing and barring passage automatically

In an emergency, versions with foldable bars and the SafeRoute escape route safety device clear the escape route in both directions. The foldable crossbar is reset automatically as soon as the critical event is over. Both can also be initiated by authorized reception staff using an operating device, for example for goods transport.



Advantages of Kerberos Tripod Barriers

The products are developed with a clear focus on the requirements of users, operators and the structural environment.


- · Foldable bars and automatic reset
- Modular individual and multiple installations
- Comfortable passage thanks to servo positioning drive
- Minimal energy consumption
- · Low energy drive ensures safe passage
- · Suitable for outdoor installation
- IP54 protection possible
- With additional equipment, suitable for emergency and escape routes
- · Barrier-free solutions in conjunction with automatic half-height swing doors in suitable design
- Version with payment device possible (see TPB-M04)
- Stands offer space for the installation of on-site components
- Card collector can be fitted instead of rectangular stand
- · Mobile use on pallet possible





As barrier-free solutions we offer swing doors in matching design.

The ideal solution for any access point




Compatible with a wide range of ticket management systems




Compact solution for low depth rooms

Multiple units in large entrance hall



Mobile application on pallet





For quick entry to:

- Office and administrative buildings
- Ministries
- Public authorities
- Manufacturing plants
- Airports
- Banks and financial institutions
- Stadiums
- Amusement parks

Kerberos Tripod Barriers

Throughput rate
Security level
Comfort

= up to 45 per minute = •••••

omfort = •••O

Juli . .



Kerberos Tripod Barriers



Standard units

Construction	Description
	Housing material
	Base column, base or flange plate material
	Crossbar material
Finish	

Function

Protection classes

Electrical equipment			
	Power supply		
	Standby power consumption		
Installation			

TPB-E01

Housing a	nd hase	columns	in a	sinale	unit (onen	design)

AISI 304 stainless steel.

AISI 304 stainless steel.

AISI 304 stainless steel. Stainless steel satin finish.

Type 0 *

Type 1.1 **

Type 1.2 ***
Type 2 ***

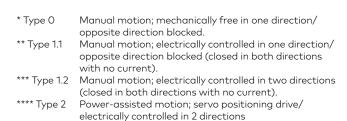
Control system integrated in the unit.

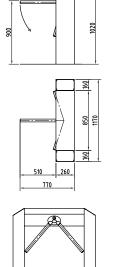
100 - 240 VAC, 50/60 Hz, 253 VA.

Dowelled on finished floor level, FFL.

Suitable for outdoor installation.

Housing IP33, components conducting supply voltage IP43.





All dimensions in mm



TPB-L06

Housing and base columns in a single unit.

Double unit based on the TPB-E01, particularly space-saving design.

AISI 304 stainless steel.

AISI 304 stainless steel.

AISI 304 stainless steel.

Stainless steel satin finish.

Type 0 *
Type 1.1 **
Type 1.2 ***
Type 2 ****

Control system integrated in the unit.

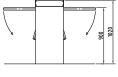
100 - 240 VAC, 50/60 Hz, 506 VA.

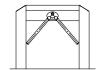
20 VA.

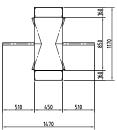
Dowelled on finished floor level, FFL.

Suitable for outdoor installation.

Housing IP33, components conducting supply voltage IP43.







Kerberos Tripod Barriers



Standard units	
Construction	Description

Housing material
Base column, base or flange plate material
Crossbar material

Finish

Function

Electrical equipment

Power supply	
Standby power consumption	

Installation

Protection classes

TPB-L07

Housing and base columns in a single unit (open design).

AISI 304 stainless steel.

AISI 304 stainless steel.

AISI 304 stainless steel.

Stainless steel satin finish.

Type 0 *

Type 1.1 **

Type 1.2 ***

Type 2 ****

The control unit is integrated into the unit.

100 - 240 VAC, 50/60 Hz, 253 VA.

10 VA.

Dowelled on finished floor level, FFL.

Suitable for outdoor installation.

Housing IP33, components conducting supply voltage IP43.

* Type 0 Manual motion; mechanically free in one direction/ opposite direction blocked.

** Type 1.1 Manual motion; electrically controlled in one direction/ opposite direction blocked (closed in both directions

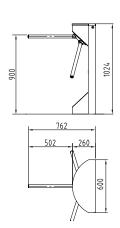
with no current).

*** Type 1.2 Manual motion; electrically controlled in two directions

(closed in both directions with no current).

**** Type 2 Power-assisted motion; servo positioning drive/

electrically controlled in 2 directions



All dimensions in mm





TPB-S03

Housing with base column and flange plate.

Aluminium.

AISI 304 stainless steel

AISI 304 stainless steel

Stainless steel satin finish.

Aluminium housing painted in RAL 9006.

Type 2****

Control system integrated in the unit.

100 - 240 VAC, 50/60 Hz, 253 VA.

10 VA.

Dowelled on finished floor level, FFL.

Suitable for outdoor installation.

Housing IP33, components conducting supply voltage IP43.

TPB-L04

Housing for attachment to equipment provided by the customer.

Signal device red/green display, square version flush-mounted in the housing. $_$

Plastic.

_

Aluminium.

Grey plastic RAL 7016.

Type 0 *

Type 1.1 **

Type 1.2 ***

Control system integrated in the unit, power supply provided by customer.

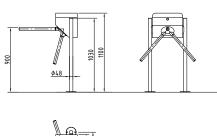
24 VDC.

10 VA.

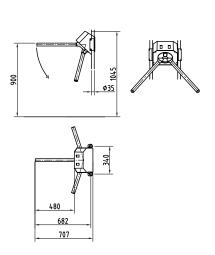
Clamp fixing, $\ensuremath{\mathcal{O}}$ approx. 35 mm to equipment provided by the customer.

Not suitable for outdoor installation.

Housing IP33, components conducting supply voltage IP43.







Options (depending on unit type)

	TPB-E01	TPB-L06	TPB-L07	TPB-S03	TPB-L04
Construction	12	TPB	TPB	TPB	TPB
Plastic cover plate	•				
Base column AISI 304, stainless steel with satin finish.					•
Base column rounded.	•				
Function					
Counter, random generator with horn.	•	•	•	•	
SafeRoute with emergency push-button.	•	•	•	•	
Collapsible bars on unit types 1.1, 1.2 and 2. Automatic reset on type 2.	•	•	•	•	•
Electrical equipment					
Installation preparation on flat surface.	•	•			
Different consoles made completely of stainless steel or plastic.			•	•	
Push button on flat surface.	•	•	•	•	
Operating panels and frames or surface mount housing.	•	•	•	•	•
Additional circuit boards for expanding existing inputs and outputs on unit type 2.	•	•	•	•	
Various signal devices.	•	•	•	•	
Star hub (connection of max. four OPLs possible).	•	•	•	•	
Installation					
Pallet with stainless steel ramp and rubber covering, approx. 1.0 m x 1.5 m, height approx. 32 mm.	•	•			
With substructure X = 80 - 160 mm for sub floor level.	•	•			
With substructure $X = 80 - 180$ mm for sub floor level.			•	•	
With cast-in clamping sleeves and rosettes for structural floor level.				•	







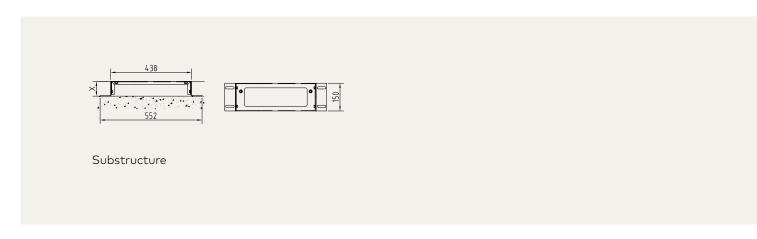


OPL 05 operating panel.

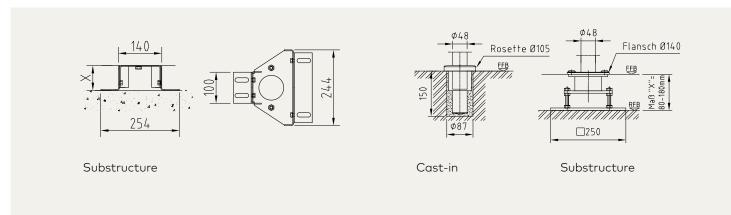
Signal device LED arrow-cross (installed in the housing or in the cover plate of both sides) Console 1 with plastic adapter in RAL 9006, W/H/D 94/94/65 mm with \emptyset 65 mm cut-out, fixed to lateral barrier.

Installation variants

TPB-L06

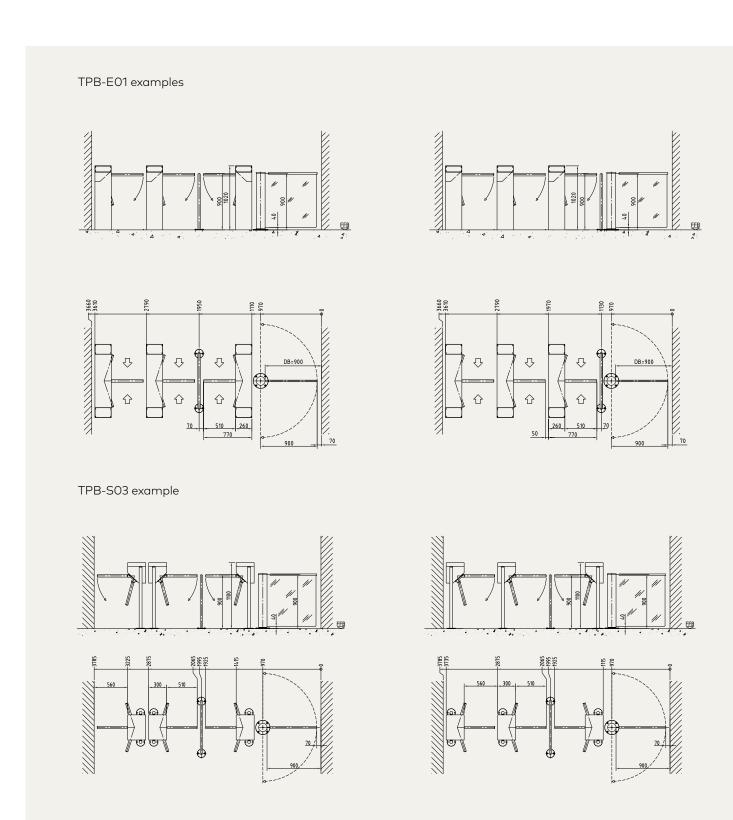


TPB-C01 TPB-S03

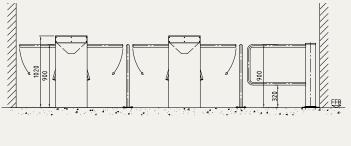


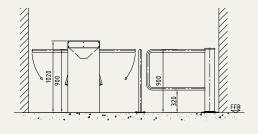
Rosette	Rosette
Flansch	Flange
FFB	FFL
RFB	SFL
Maß "X"	Dimension X

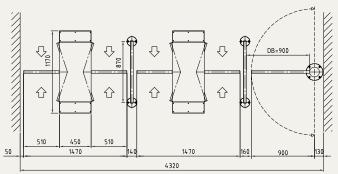
Installation diagrams

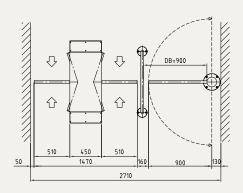


TPB-L06 example











Door Hardware



Electronic Access & Data



Mechanical Key Systems



Lodging Systems



Entrance Systems



Interior Glass Systems



Safe Locks



Service

dormakaba International Holding AG Hofwisenstrasse 24

CH-8153 Rümlang T +41 44 818 90 11 info@dormakaba.com www.dormakaba.com